# scientific reports

### OPEN

Check for updates

## Association between cannabis use and blood pressure levels according to comorbidities and socioeconomic status

Alexandre Vallée

The associations between blood pressure and cannabis use remain inconsistent. The purpose of our study was to examine gender stratified associations of cannabis use and blood pressure [systolic, diastolic blood pressure (BP), pulse pressure (PP)] levels among the general UK Biobank population based study. Among 91,161 volunteers of the UK Biobank population, cannabis use status was assessed by questionnaire and range as heavy, moderate, low and never users. Associations between cannabis use and BP were estimated using multiple gender linear regressions. In adjusted covariates models, lifetime heavy cannabis use was associated with decrease in both SBP, DBP and PP in both genders, but with a higher effect among women (for SBP in men, b = -1.09 (0.27), p < 0.001; in women, b = - 1.85 (0.36), p < 0.001; for DBP in men, b = - 0.50 (0.15), p < 0.001; in women, b = - 0.87 (0.17), p < 0.001; and for PP in men, b = -0.60 (0.20), p < 0.001; in women, b = -0.97 (0.27), p < 0.001. Among men, lower SBP and DBP levels were observed with participants without dyslipidemia and lower PP in participants with high income levels. Among women, lower SBP, DBP and PP were observed with current smokers, moderate/low alcohol levels and participants without dyslipidemia. Current cannabis use was associated with lower SBP levels in men (b = -0.63 (0.25), p = 0.012) and in women (b = -1.17(0.31), p < 0.001). Same results were observed for DBP and PP. Negative association between BP in men was found but not in women. The small association in BP differences between heavy users and never users remains too small to adopt cannabis-blood pressure public policy in clinical practice.

Cannabis is the main used illicit drug. There is a worldwide trend toward to legalize cannabis, thus, it remains important to better understand the health impacts associated with its regular use. Recent studies have shown growing evidence in better cardiometabolic health associated with cannabis use<sup>1-3</sup>, whereas other studies suggested that cannabis use increases cardiovascular (CV) risks<sup>4-7</sup>. Nevertheless, these studies focused on limited populations leading to influence the impact of cannabis use on CV health<sup>8,9</sup> and few studies have examined gender differences in cannabis use<sup>10,11</sup>. The use of medical cannabis is growing rapidly<sup>12</sup>, but on a limited knowledge regarding safety and efficacy in varied indications<sup>13</sup>. High values in blood pressure (BP) have been correlated with CV morbidity and mortality<sup>14</sup>. However, the association between BP and the use of cannabis remains inconsistent<sup>10,15</sup>. Nevertheless, a study has described that cannabis can lead to decrease BP due to vasodilatation along with tachycardia<sup>16</sup>. The cannabidiol (CBD), one of the major compound of cannabis, could reduce blood pressure<sup>17</sup>. CBD may have a sympathoinhibition action leading to decrease BP<sup>17</sup>. Old studies have focused on the relation between BP levels and cannabis use. Chronic use of cannabis was associated with decrease in BP<sup>18-20</sup> leading to studies showing that endocannabinoid system could be a novel therapeutic way in hypertension treatment<sup>21</sup>. Moreover, a recent longitudinal studies showed a negative association with BP only in men<sup>22</sup> whereas non-gender stratified cross-sectional studies showed positive association<sup>15</sup>. To date, the association between BP and cannabis use remains few studied in general populations. Thus, the purpose of our study was to examine gender stratified associations and interactions of the different lifetime aspects of cannabis use and BP levels among the general UK Biobank population.

Department of Epidemiology-Data-Biostatistics, Delegation of Clinical Research and Innovation (DRCI), Foch Hospital, 92150 Suresnes, France. email: al.vallee@hopital-foch.com

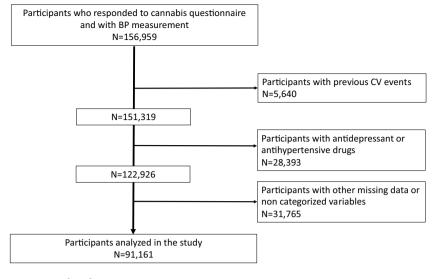


Figure 1. Flowchart.

#### Methods

**UK Biobank population.** The UK Biobank is a prospective cohort for the investigation, prevention, diagnosis and treatment of chronic diseases, such as CV diseases in adults. 502,478 Britons across 22 UK cities from the UK National Health Service Register were included between 2006 and 2010. The cohort was phenotyped and genotyped, by participants who responded to a questionnaire; a computer-assisted interview; physical and functional measures; and blood, urine, and saliva samples<sup>23</sup>. Data included socio-economic, behavior and lifestyle, mental health battery, clinical diagnoses and therapies, genetics, imaging and physiological biomarkers from blood and urine samples. The cohort protocol can be found in literature<sup>24</sup>.

**Ethical considerations.** All participants provided electronic informed consent and UK Biobank received ethical approval from the North-West Multi-center Research Ethics Committee (MREC) covering the whole of UK. The study was conducted according to the guidelines of the Declaration of Helsinki, and approved by the North West—Haydock Research Ethics Committee (protocol code: 21/NW/0157, date of approval: 21 June 2021). For details: https://www.ukbiobank.ac.uk/learn-more-about-uk-biobank/about-us/ethics.

**Study population.** 156,959 volunteers of the UK Biobank who responded to the question of cannabis use and with BP measurement were recruited. Of them, we excluded 65,798 for data missing and not categorized variables and excluding participants with antihypertensive drugs, antidepressant drugs and previous CV events (Supplementary Table 1). CV events were excluded from the analyses due to the inconsistent role of cannabis in CV disorders<sup>25</sup>. Antidepressant drugs use were excluded due to the association between cannabis use and depression<sup>26</sup>. The list of antidepressant drugs was available at<sup>27</sup>. We therefore analyzed 91,161 volunteers (Fig. 1).

**Blood pressure measurement.** Systolic and diastolic blood pressure (SBD, DBP) were measured twice at the assessment center by the use of an automated BP device (Omron 705 IT electronic blood pressure monitor; OMRON Healthcare Europe B.V. Kruisweg 577 2132 NA Hoofddorp), or manually by the use of a sphygmomanometer with an inflatable cuff in association with a stethoscope if the blood pressure device failed to measure the BP or if the largest inflatable cuff of the device did not fit around the individual's arm<sup>28</sup>.

The participant was sitting in a chair for performing all the measures. The measures were carried out by nurses trained in performing BP measures<sup>29</sup>. Multiple available measures for one participant were averaged. The Omron 705 IT BP monitor has satisfied the Association for the Advancement of Medical Instrumentation SP10 standard and was validated by the British Hypertension Society protocol, with an overall "A" grade for both SBP and DBP<sup>30</sup>. 5295 participants (5.8% of the study population) had a manual sphygmomanometer BP measurement. Nevertheless, automated devices measure lower BP in comparison to manual sphygmomanometers<sup>31</sup>, thus, and according to previous works for UK Biobank data<sup>32–34</sup>, we adjusted both SBP and DBP which were measured using the automated device using algorithms:

For SBP, we performed the following algorithm:

 $SBP = 3.3171 + 0.92019 \times SBP(mmHg) + 6.02468 \times sex (male = 1; female = 0)$ 

For DBP, we performed the following algorithm:

 $DBP = 14.5647 + 0.80929 \times DBP(mmHg) + 2.01089 \times sex (male = 1; female = 0)$ 

Pulse pressure (PP) was calculated as = SBP - DBP.

**Cannabis use.** Cannabis use was reported by self-reported questionnaire. Participants were asked about their cumulative lifetime cannabis use: 'Have you taken cannabis (marijuana, grass, hash, ganja, blow, draw, skunk, weed, spliff, dope), even if it was a long time ago?'. Those who responded 'no' were classified as controls and those endorsing 'yes' options were classified as cannabis users. We separated these users into three groups according to categories reported in the questionnaire: those reporting initial cannabis use ('yes, 1–2 times', 'yes, 3–10 times') and continued cannabis use ('yes, 11–100 times': moderate users; 'yes, more than 100 times': heavy users). Cannabis users were asked "About how old were you when you last had cannabis?". Cannabis use reparticipants reporting this information and showing difference between age at inclusion and age of last cannabis use strictly inferior to 1 year were classified as "current users", the others as "past users". Among cannabis users, participants were asked about their cannabis frequencies use during taking: 'Considering when you were taking cannabis most regularly, how often did you take it?'. The participants were classified into four groups, as: 'every day,' once a week or more, but not every day,' once a month or more, but nor every week, 'less than once a month'.

**Covariates.** Diabetes status was defined on either receiving anti-diabetic medication or diabetes diagnosed by a doctor or a fasting glucose concentration  $\geq$  7 mmol/L. Dyslipidemia was defined as having a fasting plasma total-cholesterol or triglycerides level of  $\geq$  6.61 mmol/L (255 mg/dL) or > 1.7 mmol/L (150 mg/dL) respectively or having statins medication<sup>35</sup>. Hypertension was defined as systolic blood pressure (SBP) at least 140 mm Hg and/or diastolic BP (DBP) at least 90 mm Hg<sup>36</sup>. Medications were characterized by the question: "Do you regularly take any of the following medications?".

Current tobacco smokers were defined as participants who responded "yes, on most or all days" at the question "do you smoke tobacco now". CV diseases were defined by heart attack, angina and stroke, as diagnosed by a doctor and reported in questionnaires. Body mass index was calculated as weight (in kg) divided by height<sup>2</sup> (meter), and categorized as high (BMI > 30 kg/m<sup>2</sup>), moderate (BMI between 25 and 30 kg/m<sup>2</sup>) and low (less than 25 kg/m<sup>2</sup>). Biological parameters were detailed in the UK Biobank protocol<sup>37</sup>. Education level was defined in three categories high (college or university degree), intermediate (A/AS levels or equivalent, O levels/GCSEs or equivalent), and low (none of the aforementioned)<sup>38</sup>. Income level was defined as, high level ('greater than £52,000 per year'), moderate level (between £18,000 and £51,999 per year), and low level ('less than £18,000 per year)<sup>39</sup>. Alcohol level consumption was defined as reported in questionnaire: high level ('daily or almost daily'), moderate level ('three or four times a week', or 'once or twice a week', or 'one to three times a month'), and low level ('special occasions only' or 'never').

**Statistical analysis.** Characteristics of the study population were described as the means with standard deviation (SD) for continuous variables. Categorical variables were described as numbers and proportions. Comparisons between groups were performed using Student's test for continuous variables. Pearson's  $\chi^2$  test was performed for categorical variables. Statistical analyses were stratified on gender since blood pressure differs between men and women<sup>40</sup> and a difference in cannabis consumption between gender<sup>41</sup>.

Firstly, this study explored the association between cumulative lifetime cannabis use and BP levels, secondly, the current or past use of cannabis consumption with BP and then, the frequency of cannabis use during taking with BP.

Associations between cannabis use and BP levels were examined with linear regression models computing regression coefficients (b) and their standard errors (SE). Firstly, gender models were adjusted for age. Secondly, gender models were adjusted for age, education, income level, alcohol consumption, tobacco habits, BMI categories, diabetes and dyslipidemia. "Never users" was considered as the referent group in the analyses. Subgroup analyses by education, income level, BMI, diabetes, dyslipidemia, alcohol and tobacco habits were performed. Interactions were examined by including simultaneously cannabis use status and one of the covariates, their interaction term and adjustment for all other covariates. Statistics were performed using SAS software (version 9.4; SAS Institute, Carry, NC). A p value < 0.05 was considered statistically significant.

**Informed consent.** Written informed consent has been obtained from the patients.

#### Results

Men presented higher BP levels compared to women (SBP: 137 (15) mmHg for men vs. 124 (16) mmHg for women p < 0.001 and DBP: 84 (8) mmHg for men vs. 79 (8) mmHg for women, p < 0.001), higher proportion of heavy cannabis users (4.37% vs 2.12%, p < 0.001), higher proportion of current cannabis users (3.91% vs. 2.20%, p < 0.001), higher proportion of current smokers (5.63% vs 4.29%, p < 0.001), and higher proportion of high alcohol level (28.47% vs 19.67%, p < 0.001).

In comparison to never users, heavy users were younger, more likely current smokers and presented higher alcohol consumption, higher levels of income and education, but lower BMI levels in both genders (Table 1). The cannabis consumption frequency was associated with the status of users. Heavy users consumed cannabis every day for 47.76% of women, and for 46.90% for men while only and 0.21% for women and 0.16% for men among low users (p < 0.001). For both SBP, DBP and PP, heavy cannabis users presented lower levels of BP compared to never users (p < 0.001) (Table 1, Fig. 2).

Compared to never users, heavy cannabis use was associated with lower SBP in men (b = -1.25 (0.28), p<0.001) in age-adjusted model. Adjustment for all covariates did not affect the negative association (b = -1.09 (0.27), p<0.001). Same results have been observed for DBP in men with a negative association in both models (after adjustment for covariates: b = -0.50 (0.15), p<0.001) and for PP in men (after adjustment for covariates: b = -0.60 (0.20), p = 0.002 (Table 2).

Men	Heavy N=176	users 52 (4.4%)	Moderate users N = 2489 (6.2%)		Low us N=73	sers 16 (18.1%)	Never u $N = 28,7$	P value	
BMI level			1	(0.270)	11, 10.	10 (1011/0)		<i>(1210,0)</i>	< 0.001
High	234	13.28%	374	15.03%	1231	16.83%	4927	17.11%	< 0.001
Moderate	811	46.03%	1181	47.45%	3581	48.95%	14,408	50.03%	
Low	717	40.69%	934	37.53%	2504	34.23%	9464	32.86%	
Alcohol level	, 1,	10.0970	,,,,	07.0070	2501	51.2570	, 101	52.0070	< 0.00
High	647	36.72%	868	34.87%	2355	32.19%	7624	26.47%	0.00
Moderate	954	54.14%	1475	59.26%	4553	62.23%	18,290	63.51%	
Low	161	9.14%	1475	5.87%	408	5.58%	2885	10.02%	
Income	101	9.1470	140	5.87 /0	400	5.5670	2005	10.0270	< 0.00
High	765	43.42%	1351	54.28%	3704	50.63%	10,622	36.88%	< 0.00
Moderate	783	43.42%	956	34.20%	3704	42.10%	15,244	52.93%	
						7.27%			
Low	214	12.15%	182	7.31%	532	7.27%	2933	10.18%	.0.00
Education	1020	50.010/	1.025	65 6000	1544	(2,410)	12 000	40.610/	< 0.00
High	1038	58.91%	1635	65.69%	4566	62.41%	13,999	48.61%	
Moderate	529	30.02%	612	24.59%	1924	26.30%	9144	31.75%	
Low	195	11.07%	242	9.72%	826	11.29%	5656	19.64%	
Diabetes	55	3.12%	66	2.65%	234	3.20%	1028	3.57%	0.03
Dyslipidemia	972	55.16%	1351	54.28%	4082	55.80%	16,238	56.38%	0.15
Tobacco habits						-	40-1		< 0.00
Current smokers	411	23.33%	233	9.36%	573	7.83%	1054	3.66%	
No current smokers	1351	76.67%	2256	90.64%	6743	92.17%	27,745	96.34%	
Systolic BP, mmHg	132.5	14.02	134	14.14	135.5	14.77	137.8	15.37	< 0.00
Diastolic BP, mmHg	82.87	7.913	83.47	8.002	83.98	7.879	84.24	7.834	< 0.00
Hypertension	526	29.89%	822	33.04%	2714	37.10%	12,327	42.81%	< 0.00
Pulse pressure, mmHg	49.63	9.276	50.51	9.462	51.52	10.26	53.58	11.12	< 0.00
Age years	50.24	6.825	51.28	6.933	53	7.382	56.47	7.756	< 0.00
BMI, kg/m <sup>2</sup>	26.24	3.743	26.47	3.701	26.78	3.791	26.83	3.682	< 0.00
Glucose, mmol/L	4.978	0.957	4.93	0.919	5	1.009	5.017	1.057	< 0.00
Total cholesterol, mmol/L	5.691	1.039	5.719	1.009	5.75	1.039	5.71	1.028	0.02
Triglycerides, mmol/L	1.93	1.17	1.867	1.119	1.903	1.129	1.88	1.077	0.1
Cannabis frequency									< 0.00
Every day	824	46.90%	89	3.23%	11	0.16%	-	-	
Once a week or more	805	45.82%	1017	41.06%	185	2.62%	-	-	
Once a month or more	107	6.09%	770	31.09%	493	6.97%	-	-	
Less than once a month	21	1.20%	610	24.63%	6384	90.26%	-	-	
Cannabis users									< 0.00
Current	748	42.45%	386	15.51%	446	6.10%	0	0%	
Past	1014	57.55%	2103	84.49%	6870	93.90%	0	0%	
Never	0	0%	0	0%	0	0%	28,799	100.00%	
Time since last cannabis taking (years) for past	16.00	10.04	20.69	10.35	25.18	10.98	_	_	< 0.00
users									
Women	Heavy N = 107	users 75 (2.1%)		ate users 65 (4.5%)	Low us $N = 794$	ers 44 (15.6%)	Never users N = 39,511 (77.8%)		P valu
BMI level	1. 107				1	(101070)	11 05,0	11 (771070)	< 0.00
High	114	10.60%	280	12.36%	1073	13.51%	6347	16.06%	
Moderate	354	32.93%	647	28.57%	2610	32.85%	13,861	35.08%	
Low	607	56.47%	1338	59.07%	4261	53.64%	19,303	48.85%	
Alcohol level	007	50.1770	1550	57.5770	1201	00.01/0	1,505	10.0370	< 0.00
High	287	26.70%	621	27.42%	1980	24.92%	7105	17.98%	.0.01
Moderate			1429	63.09%	5145			64.26%	
	640	59.53%				64.77%	25,390		
Low	148	13.77%	215	9.49%	819	10.31%	7016	17.76%	
Income	250	05.0.000	0==	40.000	0.51-	44.07	10.15-	01.000	< 0.0
High	379	35.26%	977	43.13%	3517	44.27%	12,497	31.63%	
Moderate	514	47.81%	1063	46.93%	3658	46.05%	21,236	53.75%	
		1 1 6 0 2 0 /	1 225	10.020/	170	10 (00/	1 5770	1 1 4 6 9 9 /	1
Low Education	182	16.93%	225	9.93%	769	9.68%	5778	14.62%	< 0.00

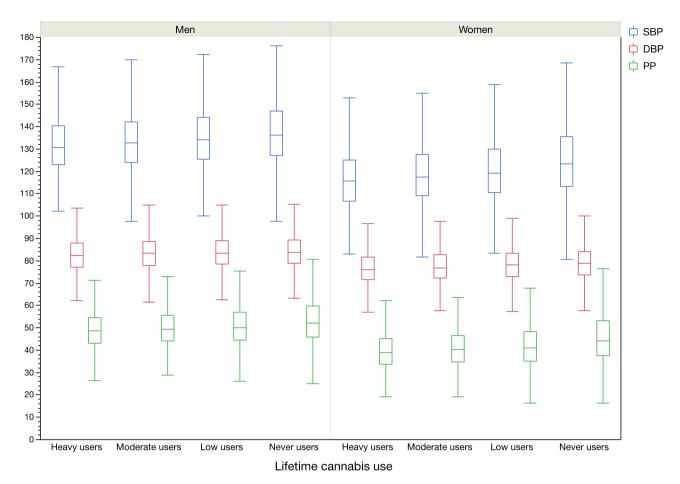
Women	Heavy N=107	users 75 (2.1%)	Moderate users N = 2265 (4.5%)		Low us N=794	ers 14 (15.6%)	Never u N = 39,5	P value	
High	717	66.70%	1636	72.23%	5216	65.66%	18,068	45.73%	
Moderate	286	26.60%	532	23.49%	2256	28.40%	15,906	40.26%	
Low	72	6.70%	97	4.28%	472	5.94%	5537	14.01%	
Diabetes	24	2.23%	65	2.87%	188	2.37%	1033	2.61%	0.402
Dyslipidemia	384	35.72%	728	32.14%	2774	34.92%	16,626	42.08%	< 0.001
Tobacco habits									< 0.001
Current smokers	239	22.23%	209	9.23%	555	6.99%	1177	2.98%	
No current smokers	836	77.77%	2056	90.77%	7389	93.01%	38,334	97.02%	
Systolic BP, mmHg	117.4	14.82	119.3	14.63	121.2	15.36	125.4	16.61	< 0.001
Diastolic BP, mmHg	76.88	7.731	77.69	7.705	78.4	7.83	79.14	7.801	< 0.001
Hypertension	103	9.58%	258	11.40%	1136	14.31%	7983	20.22%	< 0.001
Pulse pressure, mmHg	40.47	9.85	41.61	9.952	42.77	10.67	46.26	12.28	< 0.001
Age years	50.28	6.658	50.89	6.752	51.98	7.128	55.13	7.581	< 0.001
BMI, kg/m <sup>2</sup>	25.05	4.016	25.13	4.459	25.5	4.41	25.96	4.541	< 0.001
Glucose, mmol/L	4.917	0.814	4.94	0.791	4.934	0.83	4.96	0.799	0.016
Total cholesterol, mmol/L	5.713	1.084	5.684	1.042	5.779	1.064	5.937	1.08	< 0.001
Triglycerides, mmol/L	1.396	0.837	1.304	0.722	1.323	0.722	1.417	0.761	< 0.001
Cannabis frequency									< 0.001
Every day	512	47.76%	81	3.62%	16	0.21%	-	-	
Once a week or more	499	46.55%	969	43.30%	202	2.66%	-	-	
Once a month or more	49	4.57%	717	32.04%	569	7.49%	-	-	
Less than once a month	12	1.12%	471	21.05%	6813	89.64%	-	-	
Cannabis users									< 0.001
Current	396	36.84%	320	14.13%	402	5.06%	0	0%	
Past	679	63.16%	1945	85.87%	7542	94.94%	0	0%	
Never	0	0%	0	0%	0	0%	39,511	100.00%	
Time since last cannabis taking (years) for past users	15.71	10.06	20.81	9.95	24.80	10.41	-	-	< 0.001

**Table 1.** Characteristics of the study population according to gender and cannabis use status [categorical variables with n and percentages, continuous variables with mean and standard deviation (SD)]. BMI: body mass index, BP: blood pressure.

In women, compared to never users, heavy cannabis use was associated with lower SBP (b = -2.14 (0.36), p < 0.001) in age-adjusted model. Adjustment for all covariates did not affect the negative association (b = -1.85 (0.36), p < 0.001). Same results have been observed for DBP in women with a negative association in both models (after adjustment for covariates: b = -0.87 (0.17), p < 0.001) and for PP in women (after adjustment for covariates: b = -0.97 (0.26), p < 0.001 (Table 2).

Table 3 showed the interaction results of the study for men. We found no interaction for men SBP between cannabis use and education (p = 0.720), income (p = 0.346), alcohol consumption (p = 0.263), BMI categories (p = 0.553). One interaction was observed with dyslipidemia (p = 0.019). The mean SBP difference for heavy cannabis users was lowered among dyslipidemia participants (b = -0.88 (0.37), p = 0.018) compared to non-dyslipidemia participants (b = -1.37 (0.41), p < 0.001). The interactions were significant for DBP between cannabis use and dyslipidemia (p = 0.004) with lower mean DBP difference among dyslipidemia participants. An interaction between alcohol level and cannabis use was observed (p = 0.003) for DBP among men. The mean DBP difference for heavy cannabis users was significant and higher among high alcohol consumption (b = -0.78 (0.24), p = 0.001). The mean PP difference for heavy cannabis users was lowered among high income level (p for interaction = 0.022, with b = -0.43 (0.27), p = 0.019).

Table 4 showed the interaction results of the study for women. We found significant interactions for SBP between cannabis use and tobacco status (p = 0.017) and alcohol level (p = 0.039). The mean SBP difference for heavy cannabis users was higher among high current smokers (b = -2.71 (0.76), p < 0.001) but lower among high level of alcohol (b = -1.38 (0.71), p = 0.043). We found for women the same interactions for DBP between cannabis use and tobacco status (p = 0.031) and alcohol level (p = 0.008) in which the DBP difference for heavy cannabis users was higher among current smokers (b = -1.49 (0.39), p < 0.001) but with no significant association with high alcohol level (only significant association with moderate alcohol level, p < 0.001). An interaction, among women, between income level and cannabis use was observed (p = 0.041) with higher DBP difference among high income level (b = -1.25 (0.29), p < 0.001). Only on interaction between dyslipidemia and cannabis



**Figure 2.** Blood pressure parameters (SBP, DBP and PP) according to gender and cannabis use groups (p < 0.001 in all subgroups).

use was shown among women for PP, in which heavy cannabis users had lower mean PP difference (b = -0.92 (0.30), p = 0.003).

In men, compared to never users, current cannabis use was associated with lower SBP (b = -071 (0.25), p = 0.005) in age-adjusted model. Adjustment for all covariates did not affect the negative association (b = -0.63 (0.25), p = 0.012). In women, compared to never users, current cannabis use was associated with lower SBP (b = -1.35 (0.31), p < 0.001) in age-adjusted model. Adjustment for all covariates did not affect the negative association (b = -1.17 (0.31), p < 0.001). Same results were observed for DBP and PP (Table 5, Fig. 3).

In our study, we showed that no association and no interaction between frequencies of cannabis use during taking cannabis and blood pressure (SBP, DBP, PP) levels in both genders among the different groups of cannabis users (Supplementary Table 2).

**Sensitivity analysis.** When considering the overall study population, heavy cannabis users showed lower SBP (b = -1.14 (0.23), p < 0.001, with a gender interaction effect with cannabis use (p for interaction < 0.001). Same results were observed for DBP (b = -0.68 (0.11), p < 0.001, with a p for interaction = 0.008 between gender and cannabis use), and for PP (b = -0.74 (0.16), p < 0.001, with a p for interaction < 0.001). Same results were observed in overall study population for current cannabis use with SBP (b = -0.73 (0.20), p < 0.001), with DBP (b = -0.36 (0.10), p < 0.001) and with PP (b = -0.37 (0.14), p = 0.009), with a p for interaction with gender, p < 0.001). This interaction between gender and cannabis use allows us to compare the BP effects of cannabis use between gender.

To consider the possible effect of white coat hypertension, a sensitivity analysis was performed only on the second BP measure. Spearman correlation between first and second SBP measures was very high (measure one: 131 (18) mmHg, measure two: 129 (17) mmHg,  $\rho = 0.895$ , p < 0.001), as between first and second DBP measures (measure on 81 (9) mmHg, measure two: 81 (8) mmHg,  $\rho = 0.869$ , p < 0.001). The results remained consistent for both SBP, DBP and PP when only considering second BP measurement (Supplemental Table 3).

	SBP			DBP			РР	
Men	Beta (SE)	P value		Beta (SE)	P value		Beta (SE)	P value
Cannabis		< 0.001	Cannabis		< 0.001	Cannabis		< 0.001
Heavy users	- 1.09 (0.27)	< 0.001	Heavy users	- 0.50 (0.15)	< 0.001	Heavy users	- 0.60 (0.20)	0.002
Moderate users	- 0.17 (0.24)	0.362	Moderate users	- 0.09 (0.12)	0.465	Moderate users	- 0.08 (0.17)	0.649
Low users	0.35 (0.17)	0.040	Low users	0.22 (0.09)	0.010	Low users	0.12 (0.12)	0.313
Never users	Ref.		Never users	Ref.		Never users	Ref.	
Age	0.43 (0.01)	< 0.001	Age	0.02 (0.01)	< 0.001	Age	0.42 (0.01)	< 0.001
Current smokers	- 0.37 (0.16)	0.019	Current smokers	- 0.22 (0.08)	0.008	Current smokers	- 0.15 (0.11)	0.179
Alcohol level		< 0.001	Alcohol level		< 0.001	Alcohol level		< 0.001
High	1.88 (0.12)	< 0.001	High	1.03 (0.07)	< 0.001	High	0.85 (0.09)	< 0.001
Moderate	- 0.02 (0.11)	0.839	Moderate	- 0.02 (0.06)	0.749	Moderate	- 0.001 (0.08)	0.959
Low	Ref.		Low	Ref.		Low	Ref.	
Income		< 0.001	Income		0.025	Income		< 0.001
High	- 0.73 (0.12)	< 0.001	High	- 0.07 (0.06)	0.271	High	- 0.67 (0.09)	< 0.001
Moderate	0.25 (0.11)	0.023	Moderate	0.14 (0.06)	0.015	Moderate	0.11 (0.08)	0.158
Low	Ref.	0.020	Low	Ref.	0.010	Low	Ref.	0.120
Education		< 0.001	Education		< 0.001	Education		< 0.001
High	- 0.80 (0.10)	< 0.001	High	- 0.33 (0.05)	< 0.001	High	- 0.47 (0.07)	< 0.001
Moderate	- 0.80 (0.10)	0.767	Moderate	- 0.01 (0.06)	0.919	Moderate	- 0.47 (0.07)	0.732
	= 0.03 (0.11) Ref.	0.707			0.919			0.732
Low	Kei.	10.001	Low	Ref.	.0.001	Low	Ref.	+0.001
BMI	2.40.(0.12)	< 0.001	BMI	2.00 (0.07)	< 0.001	BMI	0.51 (0.00)	< 0.001
High	3.40 (0.13)	< 0.001	High	2.89 (0.07)	< 0.001	High	0.51 (0.09)	< 0.001
Moderate	0.31 (0.09)	0.001	Moderate	0.03 (0.05)	0.517	Moderate	0.28 (0.07)	< 0.001
Low	Ref.		Low	Ref.		Low	Ref.	
Diabetes	0.24 (0.19)	0.223	Diabetes	- 0.64 (0.10)	< 0.001	Diabetes	0.89 (0.14)	< 0.001
Dyslipidemia	0.95 (0.07)	< 0.001	Dyslipidemia	0.60 (0.04)	< 0.001	Dyslipidemia	0.3( (0.05)	< 0.001
							PP	
	SBP		-	DBP	1			1
	Beta (SE)	P value	-	Beta (SE)	P value	-	Beta (SE)	P value
	-	<b>P value</b> < 0.001	Cannabis		<b>P value</b> < 0.001	Cannabis		
Cannabis	-		Cannabis Heavy users			Cannabis Heavy users		< 0.001
<b>Cannabis</b> Heavy users	Beta (SE)	< 0.001		Beta (SE)	< 0.001		Beta (SE)	< 0.001
<b>Cannabis</b> Heavy users Moderate users	Beta (SE) - 1.85 (0.36)	<0.001 <0.001	Heavy users	Beta (SE) - 0.87 (0.17)	<0.001 <0.001	Heavy users	Beta (SE) - 0.97 (0.26)	<0.001 <0.001
<b>Cannabis</b> Heavy users Moderate users Low users	Beta (SE) - 1.85 (0.36) - 0.38 (0.27)	<0.001 <0.001 0.153	Heavy users Moderate users	Beta (SE) - 0.87 (0.17) - 0.09 (0.13)	<0.001 <0.001 0.463	Heavy users Moderate users	Beta (SE) - 0.97 (0.26) - 0.29 (0.19)	<0.001 <0.001 0.139
Cannabis Heavy users Moderate users Low users Never users	Beta (SE) - 1.85 (0.36) - 0.38 (0.27) 0.38 (0.19)	<0.001 <0.001 0.153	Heavy users Moderate users Low users	Beta (SE) - 0.87 (0.17) - 0.09 (0.13) 0.32 (0.09)	<0.001 <0.001 0.463	Heavy users Moderate users Low users	Beta (SE) - 0.97 (0.26) - 0.29 (0.19) 0.06 (0.14)	<0.001 <0.001 0.139 0.686
Cannabis Heavy users Moderate users Low users Never users Age	Beta (SE) - 1.85 (0.36) - 0.38 (0.27) 0.38 (0.19) Ref.	<0.001 <0.001 0.153 0.046	Heavy users Moderate users Low users Never users	Beta (SE) - 0.87 (0.17) - 0.09 (0.13) 0.32 (0.09) Ref.	<0.001 <0.001 0.463 <0.001	Heavy users Moderate users Low users Never users	Beta (SE) - 0.97 (0.26) - 0.29 (0.19) 0.06 (0.14) Ref.	<0.001 <0.001 0.139 0.686 <0.001
Cannabis Heavy users Moderate users Low users Never users Age Current smokers	Beta (SE) - 1.85 (0.36) - 0.38 (0.27) 0.38 (0.19) Ref. 0.64 (0.01)	<0.001 <0.001 0.153 0.046 <0.001	Heavy users Moderate users Low users Never users Age	Beta (SE) - 0.87 (0.17) - 0.09 (0.13) 0.32 (0.09) Ref. 0.04 (0.01)	<0.001 <0.001 0.463 <0.001 <0.001	Heavy users Moderate users Low users Never users Age	Beta (SE) - 0.97 (0.26) - 0.29 (0.19) 0.06 (0.14) Ref. 0.60 (0.01)	
Cannabis Heavy users Moderate users Low users Never users Age Current smokers Alcohol level	Beta (SE) - 1.85 (0.36) - 0.38 (0.27) 0.38 (0.19) Ref. 0.64 (0.01)	<0.001 <0.001 0.153 0.046 <0.001 <0.001	Heavy users Moderate users Low users Never users Age Current smokers	Beta (SE) - 0.87 (0.17) - 0.09 (0.13) 0.32 (0.09) Ref. 0.04 (0.01)	<0.001 <0.001 0.463 <0.001 <0.001 0.002	Heavy users Moderate users Low users Never users Age Current smokers	Beta (SE) - 0.97 (0.26) - 0.29 (0.19) 0.06 (0.14) Ref. 0.60 (0.01)	<0.001 <0.001 0.139 0.686 <0.001 <0.001
Cannabis Heavy users Moderate users Low users Never users Age Current smokers Alcohol level High	Beta (SE) - 1.85 (0.36) - 0.38 (0.27) 0.38 (0.19) Ref. 0.64 (0.01) - 1.05 (0.17) -	<0.001 <0.001 0.153 0.046 <0.001 <0.001 <0.001	Heavy users Moderate users Low users Never users Age Current smokers Alcohol level	Beta (SE) - 0.87 (0.17) - 0.09 (0.13) 0.32 (0.09) Ref. 0.04 (0.01) - 0.25 (0.08)	<0.001 <0.001 0.463 <0.001 <0.001 0.002 <0.001	Heavy users Moderate users Low users Never users Age Current smokers Alcohol level	Beta (SE) - 0.97 (0.26) - 0.29 (0.19) 0.06 (0.14) Ref. 0.60 (0.01) - 0.78 (0.09)	<0.001 <0.001 0.139 0.686 <0.001 <0.001 <0.001
Cannabis Heavy users Moderate users Low users Never users Age Current smokers Alcohol level High Moderate	Beta (SE) - 1.85 (0.36) - 0.38 (0.27) 0.38 (0.19) Ref. 0.64 (0.01) - 1.05 (0.17) 1.34 (0.12)	<0.001 <0.001 0.153 0.046 <0.001 <0.001 <0.001 <0.001	Heavy users Moderate users Low users Never users Age Current smokers Alcohol level High	Beta (SE) - 0.87 (0.17) - 0.09 (0.13) 0.32 (0.09) Ref. 0.04 (0.01) - 0.25 (0.08) 0.89 (0.06)	<0.001 <0.001 0.463 <0.001 <0.001 0.002 <0.001 <0.001	Heavy users Moderate users Low users Never users Age Current smokers Alcohol level High	Beta (SE) - 0.97 (0.26) - 0.29 (0.19) 0.06 (0.14) Ref. 0.60 (0.01) - 0.78 (0.09) 0.46 (0.09)	<0.001 <0.001 0.139 0.686 <0.001 <0.001 <0.001 <0.001
Cannabis Heavy users Moderate users Low users Never users Age Current smokers Alcohol level High Moderate Low	Beta (SE) - 1.85 (0.36) - 0.38 (0.27) 0.38 (0.19) Ref. 0.64 (0.01) - 1.05 (0.17) 1.34 (0.12) - 0.16 (0.09)	<0.001 <0.001 0.153 0.046 <0.001 <0.001 <0.001 <0.001	Heavy users Moderate users Low users Never users Age Current smokers Alcohol level High Moderate	Beta (SE) - 0.87 (0.17) - 0.09 (0.13) 0.32 (0.09) Ref. 0.04 (0.01) - 0.25 (0.08) 0.89 (0.06) - 0.16 (0.05)	<0.001 <0.001 0.463 <0.001 <0.001 0.002 <0.001 <0.001	Heavy users Moderate users Low users Never users Age Current smokers Alcohol level High Moderate	Beta (SE) - 0.97 (0.26) - 0.29 (0.19) 0.06 (0.14) Ref. 0.60 (0.01) - 0.78 (0.09) 0.46 (0.09) - 0.001 (0.07)	<0.001 <0.001 0.139 0.686 <0.001 <0.001 <0.001 <0.001
Cannabis Heavy users Moderate users Low users Never users Age Current smokers Alcohol level High Moderate Low Income	Beta (SE) - 1.85 (0.36) - 0.38 (0.27) 0.38 (0.19) Ref. 0.64 (0.01) - 1.05 (0.17) 1.34 (0.12) - 0.16 (0.09)	<0.001 <0.001 0.153 0.046 //>	Heavy users Moderate users Low users Never users Age Current smokers Alcohol level High Moderate Low	Beta (SE) - 0.87 (0.17) - 0.09 (0.13) 0.32 (0.09) Ref. 0.04 (0.01) - 0.25 (0.08) 0.89 (0.06) - 0.16 (0.05)	<0.001 <0.001 0.463 <0.001 	Heavy users Moderate users Low users Never users Age Current smokers Alcohol level High Moderate Low	Beta (SE) - 0.97 (0.26) - 0.29 (0.19) 0.06 (0.14) Ref. 0.60 (0.01) - 0.78 (0.09) 0.46 (0.09) - 0.001 (0.07)	<0.001 <0.001 0.139 0.686 <0.001 <0.001 <0.001 0.920
Cannabis Cannabis Heavy users Moderate users Low users Age Current smokers Alcohol level High Moderate Low Income High	Beta (SE) - 1.85 (0.36) - 0.38 (0.27) 0.38 (0.19) Ref. 0.64 (0.01) - 1.05 (0.17) 1.34 (0.12) - 0.16 (0.09) Ref.	<0.001 <0.001 0.153 0.046 //>	Heavy users Moderate users Low users Never users Age Current smokers Alcohol level High Moderate Low Income	Beta (SE) - 0.87 (0.17) - 0.09 (0.13) 0.32 (0.09) Ref. 0.04 (0.01) - 0.25 (0.08) 0.89 (0.06) - 0.16 (0.05) Ref.	<0.001 <0.001 0.463 <0.001 0.002 <0.001 <0.001 <0.001 0.397	Heavy users Moderate users Low users Never users Age Current smokers Alcohol level High Moderate Low Income	Beta (SE) - 0.97 (0.26) - 0.29 (0.19) 0.06 (0.14) Ref. 0.60 (0.01) - 0.78 (0.09) 0.46 (0.09) - 0.001 (0.07) Ref.	<0.001 <0.001 0.139 0.686 <0.001 <0.001 <0.001 0.920 <0.001
Cannabis Cannabis Heavy users Moderate users Low users Age Current smokers Alcohol level High Moderate Low Income High Moderate	Beta (SE) - 1.85 (0.36) - 0.38 (0.27) 0.38 (0.19) Ref. 0.64 (0.01) - 1.05 (0.17) 1.34 (0.12) - 0.16 (0.09) Ref. - 0.30 (0.11)	<0.001 <0.001 0.153 0.046 <0.001 <0.001 <0.001 0.083 0.017 0.007	Heavy users Moderate users Low users Never users Age Current smokers Alcohol level High Moderate Low Income High	Beta (SE) - 0.87 (0.17) - 0.09 (0.13) 0.32 (0.09) Ref. 0.04 (0.01) - 0.25 (0.08) 0.89 (0.06) - 0.16 (0.05) Ref. 0.001 (0.05)	<0.001 <0.001 0.463 <0.001 0.002 <0.001 <0.001 <0.001 0.397 0.934	Heavy users Moderate users Low users Never users Age Current smokers Alcohol level High Moderate Low Income High	Beta (SE) - 0.97 (0.26) - 0.29 (0.19) 0.06 (0.14) Ref. 0.60 (0.01) - 0.78 (0.09) - 0.001 (0.07) Ref. - 0.31 (0.08)	<0.001 <0.001 0.139 0.686 <0.001 <0.001 <0.001 0.920 <0.001 <0.001 <0.001
Cannabis  Heavy users  Moderate users  Low users  Age  Current smokers  Alcohol level  High  Moderate  Low  High  Moderate  Low	Beta (SE) - 1.85 (0.36) - 0.38 (0.27) 0.38 (0.19) Ref. 0.64 (0.01) - 1.05 (0.17) 1.34 (0.12) - 0.16 (0.09) Ref. - 0.30 (0.11) 0.11 (0.09)	<0.001 <0.001 0.153 0.046 <0.001 <0.001 <0.001 0.083 0.017 0.007	Heavy users Moderate users Low users Age Current smokers Alcohol level High Moderate Low Income High Moderate	Beta (SE) - 0.87 (0.17) - 0.09 (0.13) 0.32 (0.09) Ref. 0.04 (0.01) - 0.25 (0.08) 0.89 (0.06) - 0.16 (0.05) Ref. 0.001 (0.05) 0.06 (0.04)	<0.001 <0.001 0.463 <0.001 0.002 <0.001 <0.001 <0.001 0.397 0.934	Heavy users Moderate users Low users Age Current smokers Alcohol level High Moderate Low Income High Moderate	Beta (SE) - 0.97 (0.26) - 0.29 (0.19) 0.06 (0.14) Ref. 0.60 (0.01) - 0.78 (0.09) - 0.78 (0.09) - 0.001 (0.07) Ref. - 0.31 (0.08) 0.05 (0.07)	<0.001 <0.001 0.139 0.686 <0.001 <0.001 <0.001 0.920 <0.001 <0.001 0.447
Cannabis Cannabis Cannabis Heavy users Moderate users Low users Age Current smokers Alcohol level High Moderate Low Income High Moderate Low Education	Beta (SE) - 1.85 (0.36) - 0.38 (0.27) 0.38 (0.19) Ref. 0.64 (0.01) - 1.05 (0.17) 1.34 (0.12) - 0.16 (0.09) Ref. - 0.30 (0.11) 0.11 (0.09) Ref.	<0.001 <0.001 0.153 0.046 <0.001 <0.001 <0.001 0.083 0.017 0.007 0.227	Heavy users Moderate users Low users Age Current smokers Alcohol level High Moderate Low High Moderate Low Education	Beta (SE) - 0.87 (0.17) - 0.09 (0.13) 0.32 (0.09) Ref. 0.04 (0.01) - 0.25 (0.08) 0.89 (0.06) - 0.16 (0.05) Ref. 0.001 (0.05) 0.06 (0.04) Ref.	<0.001 <0.001 0.463 <0.001 0.002 <0.001 <0.001 <0.001 0.397 0.934 0.181	Heavy users Moderate users Low users Never users Age Current smokers Alcohol level High Moderate Low Income High Moderate Low Education	Beta (SE) - 0.97 (0.26) - 0.29 (0.19) 0.06 (0.14) Ref. 0.60 (0.01) - 0.78 (0.09) 0.46 (0.09) - 0.001 (0.07) Ref. - 0.31 (0.08) 0.05 (0.07) Ref.	<0.001 <0.001 0.139 0.686 <0.001 <0.001 <0.001 0.920 <0.001 <0.001 <0.447 <0.001
Cannabis Cannabis Cannabis Heavy users Moderate users Low users Age Current smokers Alcohol level High Moderate Low High Moderate Low Education High	Beta (SE) - 1.85 (0.36) - 0.38 (0.27) 0.38 (0.19) Ref. 0.64 (0.01) - 1.05 (0.17) 1.34 (0.12) - 0.16 (0.09) Ref. - 0.30 (0.11) 0.11 (0.09) Ref. - 1.09 (0.10)	<0.001 <0.001 0.153 0.046 <0.001 <0.001 <0.001 0.083 0.017 0.007 0.227 <0.001	Heavy users Moderate users Low users Never users Age Current smokers Alcohol level High Moderate Low Income High Moderate Low	Beta (SE) - 0.87 (0.17) - 0.09 (0.13) 0.32 (0.09) Ref. 0.04 (0.01) - 0.25 (0.08) 0.89 (0.06) - 0.16 (0.05) Ref. 0.001 (0.05) 0.06 (0.04) Ref 0.25 (0.05)	<0.001 <0.001 0.463 <0.001 0.002 <0.001 <0.001 <0.001 0.397 0.934 0.181 <0.001	Heavy users Moderate users Low users Never users Age Current smokers Alcohol level High Moderate Low Income High Moderate Low	Beta (SE) - 0.97 (0.26) - 0.29 (0.19) 0.06 (0.14) Ref. 0.60 (0.01) - 0.78 (0.09) 0.46 (0.09) - 0.001 (0.07) Ref. - 0.31 (0.08) 0.05 (0.07) Ref. - 0.85 (0.07)	<0.001 <0.001 0.139 0.686 <0.001 <0.001 <0.001 0.920 <0.001 <0.001 <0.447 <0.001
Cannabis Cannabis Cannabis Heavy users Moderate users Low users Age Current smokers Alcohol level High Moderate Low High Moderate Low Education High Moderate	Beta (SE) - 1.85 (0.36) - 0.38 (0.27) 0.38 (0.19) Ref. 0.64 (0.01) - 1.05 (0.17) 1.34 (0.12) - 0.16 (0.09) Ref. - 0.30 (0.11) 0.11 (0.09) Ref. - 1.09 (0.10) 0.32 (0.10)	<0.001 <0.001 0.153 0.046 <0.001 <0.001 <0.001 0.083 0.017 0.007 0.227 <0.001 <0.001	Heavy users Moderate users Low users Age Current smokers Alcohol level High Moderate Low High Moderate Low Education High Moderate	Beta (SE) - 0.87 (0.17) - 0.09 (0.13) 0.32 (0.09) Ref. 0.04 (0.01) - 0.25 (0.08) 0.89 (0.06) - 0.16 (0.05) Ref. 0.001 (0.05) 0.06 (0.04) Ref 0.25 (0.05) 0.16 (0.05)	<0.001 <0.001 0.463 <0.001 0.002 <0.001 <0.001 <0.001 0.397 0.934 0.181 <0.001 <0.001	Heavy users Moderate users Low users Never users Age Current smokers Alcohol level High Moderate Low High Moderate Low Education High Moderate	Beta (SE) - 0.97 (0.26) - 0.29 (0.19) 0.06 (0.14) Ref. 0.60 (0.01) - 0.78 (0.09) - 0.78 (0.09) - 0.001 (0.07) Ref. - 0.31 (0.08) 0.05 (0.07) Ref. - 0.85 (0.07) 0.16 (0.15)	<0.001 <0.001 0.139 0.686 <0.001 <0.001 <0.001 0.920 <0.001 <0.001 <0.001 <0.001 <0.001
Cannabis Cannabis Heavy users Moderate users Low users Age Current smokers Alcohol level High Moderate Low High Moderate Low Education High Moderate Low	Beta (SE) - 1.85 (0.36) - 0.38 (0.27) 0.38 (0.19) Ref. 0.64 (0.01) - 1.05 (0.17) 1.34 (0.12) - 0.16 (0.09) Ref. - 0.30 (0.11) 0.11 (0.09) Ref. - 1.09 (0.10)	<0.001 <0.001 0.153 0.046 <0.001 <0.001 <0.001 0.083 0.017 0.007 0.227 <0.001 <0.001 <0.001 0.001	Heavy users Moderate users Low users Never users Age Current smokers Alcohol level High Moderate Low High Moderate Low Education High Moderate Low	Beta (SE) - 0.87 (0.17) - 0.09 (0.13) 0.32 (0.09) Ref. 0.04 (0.01) - 0.25 (0.08) 0.89 (0.06) - 0.16 (0.05) Ref. 0.001 (0.05) 0.06 (0.04) Ref 0.25 (0.05)	<0.001 <0.001 0.463 <0.001 0.002 <0.001 <0.001 0.397 0.934 0.181 <0.001 <0.001 <0.001 0.001	Heavy users Moderate users Low users Never users Age Current smokers Alcohol level High Moderate Low High Moderate Low Education High Moderate Low	Beta (SE) - 0.97 (0.26) - 0.29 (0.19) 0.06 (0.14) Ref. 0.60 (0.01) - 0.78 (0.09) 0.46 (0.09) - 0.001 (0.07) Ref. - 0.31 (0.08) 0.05 (0.07) Ref. - 0.85 (0.07)	<0.001 <0.001 0.139 0.686 <0.001 <0.001 <0.001 0.920 <0.001 <0.001 <0.001 0.447 <0.001 0.447
Cannabis Cannabis Heavy users Moderate users Low users Age Current smokers Alcohol level High Moderate Low High Moderate Low Education High Moderate Low Education High Moderate Low Education High	Beta (SE) - 1.85 (0.36) - 0.38 (0.27) 0.38 (0.19) Ref. 0.64 (0.01) - 1.05 (0.17) 1.34 (0.12) - 0.16 (0.09) Ref. - 0.30 (0.11) 0.11 (0.09) Ref. - 1.09 (0.10) 0.32 (0.10) Ref.	<0.001 <0.001 0.153 0.046 <0.001 <0.001 <0.001 0.083 0.017 0.007 0.227 <0.001 <0.001 <0.001 <0.001 <0.001 <0.001 <0.001 <0.001 <0.001 <0.001 <0.001 <0.001 <0.001 <0.001 <0.001 <0.001 0.007 0.007 0.0227 <0.001 <0.001 <0.001 0.007 0.007 0.001 <0.001 0.007 0.007 0.001 0.007 0.001 0.007 0.001 0.007 0.001 0.007 0.00	Heavy users Moderate users Low users Age Current smokers Alcohol level High Moderate Low High Moderate Low Education High Moderate Low Education High	Beta (SE) - 0.87 (0.17) - 0.09 (0.13) 0.32 (0.09) Ref. 0.04 (0.01) - 0.25 (0.08) 0.89 (0.06) - 0.16 (0.05) Ref. 0.001 (0.05) 0.06 (0.04) Ref 0.25 (0.05) 0.16 (0.05) Ref 0.25 (0.0	<0.001 <0.001 0.463 <0.001 0.002 <0.001 <0.001 0.397 0.397 0.3934 0.181 	Heavy users Moderate users Low users Age Current smokers Alcohol level High Moderate Low High Moderate Low Education High Moderate Low Education High	Beta (SE) - 0.97 (0.26) - 0.29 (0.19) 0.06 (0.14) Ref. 0.60 (0.01) - 0.78 (0.09) - 0.78 (0.09) - 0.001 (0.07) Ref. - 0.31 (0.08) 0.05 (0.07) Ref. - 0.85 (0.07) 0.16 (0.15) Ref.	<0.001 <0.001 0.139 0.686 <0.001 <0.001 <0.001 0.920 <0.001 <0.001 0.447 <0.001 0.024 <0.001 <0.001
Cannabis  Cannabis  Heavy users  Moderate users  Low users  Age  Current smokers  Alcohol level  High  Moderate  Low  High  Moderate  Low  Education  High  Moderate  Low  BMI  High	Beta (SE) - 1.85 (0.36) - 0.38 (0.27) 0.38 (0.19) Ref. 0.64 (0.01) - 1.05 (0.17) 1.34 (0.12) - 0.16 (0.09) Ref. - 0.30 (0.11) 0.11 (0.09) Ref. - 1.09 (0.10) 0.32 (0.10) Ref. 3.93 (0.13)	<0.001 <0.001 0.153 0.046 <0.001 <0.001 <0.001 0.083 0.017 0.007 0.227 <0.001 <0.001 <0.001 <0.001 <0.001 <0.001 <0.001 <0.001 <0.001 <0.001 <0.001 <0.001 <0.001 <0.001 <0.001 <0.001 <0.001 <0.001 <0.001 <0.001 <0.001 <0.001 <0.001 <0.001 <0.001 <0.001 <0.001 <0.001 <0.001 <0.001 <0.001 <0.001 <0.001 <0.001 <0.001 <0.001 <0.001 <0.001 <0.001 <0.001 <0.001 <0.001 <0.001 <0.001 <0.001 <0.001 <0.001 <0.001 <0.001 <0.001 <0.001 <0.001 <0.001 <0.001 <0.001 <0.001 <0.001 <0.001 <0.001 <0.001 <0.001 <0.001 <0.001 <0.001 <0.001 <0.001 <0.001 <0.001 <0.001 <0.001 <0.001 <0.001 <0.001 <0.001 <0.001 <0.001 <0.001 <0.001 <0.001 <0.001 <0.001 <0.001 <0.001 <0.001 <0.001 <0.001 <0.001 <0.001 <0.001 <0.001 <0.001 <0.001 <0.001 <0.001 <0.001 <0.001 <0.001 <0.001 <0.001 <0.001 <0.001 <0.001 <0.001 <0.001 <0.001 <0.001 <0.001 <0.001 <0.001 <0.001 <0.001 <0.001 <0.001 <0.001 <0.001 <0.001 <0.001 <0.001 <0.001 <0.001 <0.001 <0.001 <0.001 <0.001 <0.001 <0.001 <0.001 <0.001 <0.001 <0.001 <0.001 <0.001 <0.001 <0.001 <0.001 <0.001 <0.001 <0.001 <0.001 <0.001 <0.001 <0.001 <0.001 <0.001 <0.001 <0.001 <0.001 <0.001 <0.001 <0.001 <0.001 <0.001 <0.001 <0.001 <0.001 <0.001 <0.001 <0.001 <0.001 <0.001 <0.001 <0.001 <0.001 <0.001 <0.001 <0.001 <0.001 <0.001 <0.001 <0.001 <0.001 <0.001 <0.001 <0.001 <0.001 <0.001 <0.001 <0.001 <0.001 <0.001 <0.001 <0.001 <0.001 <0.001 <0.001 <0.001 <0.001 <0.001 <0.001 <0.001 <0.001 <0.001 <0.001 <0.001 <0.001 <0.001 <0.001 <0.001 <0.001 <0.001 <0.001 <0.001 <0.001 <0.001 <0.001 <0.001 <0.001 <0.001 <0.001 <0.001 <0.001 <0.001 <0.001 <0.001 <0.001 <0.001 <0.001 <0.001 <0.001 <0.001 <0.001 <0.001 <0.001 <0.001 <0.001 <0.001 <0.001 <0.001 <0.001 <0.001 <0.001 <0.001 <0.001 <0.001 <0.001 <0.001 <0.001 <0.001 <0.001 <0.001 <0.001 <0.001 <0.001 <0.001 <0.001 <0.0	Heavy users Moderate users Low users Age Current smokers Alcohol level High Moderate Low Income High Moderate Low Education High Moderate Low BMI High	Beta (SE) - 0.87 (0.17) - 0.09 (0.13) 0.32 (0.09) Ref. 0.04 (0.01) - 0.25 (0.08) 0.89 (0.06) - 0.16 (0.05) Ref. 0.001 (0.05) 0.06 (0.04) Ref 0.25 (0.05) 0.16 (0.05) Ref. 3.29 (0.06)	<0.001 <0.001 0.463 <0.001 0.002 <0.001 <0.001 <0.001 0.397 0.934 0.181 <0.001 <0.001 <0.001 <0.001 <0.001 <0.001 <0.001 <0.001	Heavy users Moderate users Low users Age Current smokers Alcohol level High Moderate Low Income High Moderate Low Education High Moderate Low Education High Moderate Low Education High	Beta (SE) - 0.97 (0.26) - 0.29 (0.19) 0.06 (0.14) Ref. 0.60 (0.01) - 0.78 (0.09) - 0.78 (0.09) - 0.001 (0.07) Ref. - 0.31 (0.08) 0.05 (0.07) Ref. - 0.85 (0.07) 0.16 (0.15) Ref. - 0.64 (0.09)	<0.001 <0.001 0.139 0.686 <0.001 <0.001 <0.001 <0.001 <0.001 <0.001 0.447 <0.001 0.024 <0.001 <0.001 <0.001 <0.001 <0.001 <0.001 <0.001 <0.001 <0.001 <0.001 <0.001 <0.001 <0.001 <0.001 <0.001 <0.001 <0.001 <0.001 <0.001 <0.001 <0.001 <0.001 <0.001 <0.001 <0.001 <0.001 <0.001 <0.001 <0.001 <0.001 <0.001 <0.001 <0.001 <0.001 <0.001 <0.001 <0.001 <0.001 <0.001 <0.001 <0.001 <0.001 <0.001 <0.001 <0.001 <0.001 <0.001 <0.001 <0.001 <0.001 <0.001 <0.001 <0.001 <0.001 <0.001 <0.001 <0.001 <0.001 <0.001 <0.001 <0.001 <0.001 <0.001 <0.001 <0.001 <0.001 <0.001 <0.001 <0.001 <0.001 <0.001 <0.001 <0.001 <0.001 <0.001 <0.001 <0.001 <0.001 <0.001 <0.001 <0.001 <0.001 <0.001 <0.001 <0.001 <0.001 <0.001 <0.001 <0.001 <0.001 <0.001 <0.001 <0.001 <0.001 <0.001 <0.001 <0.001 <0.001 <0.001 <0.001 <0.001 <0.001 <0.001 <0.001 <0.001 <0.001 <0.001 <0.001 <0.001 <0.001 <0.001 <0.001 <0.001 <0.001 <0.001 <0.001 <0.001 <0.001 <0.001 <0.001 <0.001 <0.001 <0.001 <0.001 <0.001 <0.001 <0.001 <0.001 <0.001 <0.001 <0.001 <0.001 <0.001 <0.001 <0.001 <0.001 <0.001 <0.001 <0.001 <0.001 <0.001 <0.001 <0.001 <0.001 <0.001 <0.001 <0.001 <0.001 <0.001 <0.001 <0.001 <0.001 <0.001 <0.001 <0.001 <0.001 <0.001 <0.001 <0.001 <0.001 <0.001 <0.001 <0.001 <0.001 <0.001 <0.001 <0.001 <0.001 <0.001 <0.001 <0.001 <0.001 <0.001 <0.001 <0.001 <0.001 <0.001 <0.001 <0.001 <0.001 <0.001 <0.001 <0.001 <0.001 <0.001 <0.001 <0.001 <0.001 <0.001 <0.001 <0.001 <0.001 <0.001 <0.001 <0.001 <0.001 <0.001 <0.001 <0.001 <0.001 <0.001 <0.001 <0.001 <0.001 <0.001 <0.001 <0.001 <0.001 <0.001 <0.001 <0.001 <0.001 <0.001 <0.001 <0.001 <0.001 <0.001 <0.001 <0.001 <0.001 <0.001 <0.001 <0.001 <0.001 <0.001 <0.001 <0.001 <0.001 <0.001 <0.001 <0.001 <0.001 <0.001 <0.001 <0.001 <0.001 <0.001 <0.001 <0.001 <0.001 <0.001 <0.001 <0.001 <0
Cannabis Cannabis Heavy users Moderate users Low users Age Current smokers Alcohol level High Moderate Low Income High Moderate Low Education High Moderate Low Education High Moderate Low Education High Moderate	Beta (SE) - 1.85 (0.36) - 0.38 (0.27) 0.38 (0.19) Ref. 0.64 (0.01) - 1.05 (0.17) - 1.34 (0.12) - 0.16 (0.09) Ref. - 0.30 (0.11) 0.11 (0.09) Ref. - 1.09 (0.10) 0.32 (0.10) Ref. - 3.93 (0.13) - 0.18 (0.10)	<0.001 <0.001 0.153 0.046 <0.001 <0.001 <0.001 0.083 0.017 0.007 0.227 <0.001 <0.001 <0.001 <0.001 <0.001 <0.001 <0.001 <0.001 <0.001 <0.001 <0.001 <0.001 <0.001 <0.001 <0.001 <0.001 0.007 0.007 0.0227 <0.001 <0.001 <0.001 0.007 0.007 0.001 <0.001 0.007 0.007 0.001 0.007 0.001 0.007 0.001 0.007 0.001 0.007 0.00	Heavy users Moderate users Low users Age Current smokers Alcohol level High Moderate Low Income High Moderate Low Education High Moderate Low BMI High Moderate	Beta (SE) - 0.87 (0.17) - 0.09 (0.13) 0.32 (0.09) Ref. 0.04 (0.01) - 0.25 (0.08) - 0.16 (0.05) Ref. 0.001 (0.05) 0.06 (0.04) Ref 0.25 (0.05) 0.16 (0.05) Ref. 3.29 (0.06) - 0.26 (0.05)	<0.001 <0.001 0.463 <0.001 0.002 <0.001 <0.001 0.397 0.397 0.3934 0.181 	Heavy users Moderate users Low users Age Current smokers Alcohol level High Moderate Low Income High Moderate Low Education High Moderate Low BMI High Moderate	Beta (SE) - 0.97 (0.26) - 0.29 (0.19) 0.06 (0.14) Ref. 0.60 (0.01) - 0.78 (0.09) - 0.78 (0.09) - 0.001 (0.07) Ref. - 0.31 (0.08) 0.05 (0.07) Ref. - 0.85 (0.07) 0.16 (0.15) Ref. - 0.64 (0.09) 0.08 (0.07)	<0.001 <0.001 0.139 0.686 <0.001 <0.001 <0.001 0.920 <0.001 <0.001 0.447 <0.001 0.024 <0.001 <0.001
Women Cannabis Cannabis Heavy users Moderate users Low users Age Current smokers Alcohol level High Moderate Low High Moderate Low Education High Moderate Low BMI High Moderate Low BMI High Moderate	Beta (SE) - 1.85 (0.36) - 0.38 (0.27) 0.38 (0.19) Ref. 0.64 (0.01) - 1.05 (0.17) 1.34 (0.12) - 0.16 (0.09) Ref. - 0.30 (0.11) 0.11 (0.09) Ref. - 1.09 (0.10) 0.32 (0.10) Ref. 3.93 (0.13)	<0.001 <0.001 0.153 0.046 <0.001 <0.001 <0.001 0.083 0.017 0.007 0.227 <0.001 <0.001 <0.001 <0.001 <0.001 <0.001 <0.001 <0.001 <0.001 <0.001 <0.001 <0.001 <0.001 <0.001 <0.001 <0.001 <0.001 <0.001 <0.001 <0.001 <0.001 <0.001 <0.001 <0.001 <0.001 <0.001 <0.001 <0.001 <0.001 <0.001 <0.001 <0.001 <0.001 <0.001 <0.001 <0.001 <0.001 <0.001 <0.001 <0.001 <0.001 <0.001 <0.001 <0.001 <0.001 <0.001 <0.001 <0.001 <0.001 <0.001 <0.001 <0.001 <0.001 <0.001 <0.001 <0.001 <0.001 <0.001 <0.001 <0.001 <0.001 <0.001 <0.001 <0.001 <0.001 <0.001 <0.001 <0.001 <0.001 <0.001 <0.001 <0.001 <0.001 <0.001 <0.001 <0.001 <0.001 <0.001 <0.001 <0.001 <0.001 <0.001 <0.001 <0.001 <0.001 <0.001 <0.001 <0.001 <0.001 <0.001 <0.001 <0.001 <0.001 <0.001 <0.001 <0.001 <0.001 <0.001 <0.001 <0.001 <0.001 <0.001 <0.001 <0.001 <0.001 <0.001 <0.001 <0.001 <0.001 <0.001 <0.001 <0.001 <0.001 <0.001 <0.001 <0.001 <0.001 <0.001 <0.001 <0.001 <0.001 <0.001 <0.001 <0.001 <0.001 <0.001 <0.001 <0.001 <0.001 <0.001 <0.001 <0.001 <0.001 <0.001 <0.001 <0.001 <0.001 <0.001 <0.001 <0.001 <0.001 <0.001 <0.001 <0.001 <0.001 <0.001 <0.001 <0.001 <0.001 <0.001 <0.001 <0.001 <0.001 <0.001 <0.001 <0.001 <0.001 <0.001 <0.001 <0.001 <0.001 <0.001 <0.001 <0.001 <0.001 <0.001 <0.001 <0.001 <0.001 <0.001 <0.001 <0.001 <0.001 <0.001 <0.001 <0.001 <0.001 <0.001 <0.001 <0.001 <0.001 <0.001 <0.001 <0.001 <0.001 <0.001 <0.001 <0.001 <0.001 <0.001 <0.001 <0.001 <0.001 <0.001 <0.001 <0.001 <0.001 <0.001 <0.001 <0.001 <0.001 <0.001 <0.001 <0.001 <0.001 <0.001 <0.001 <0.001 <0.001 <0.001 <0.001 <0.001 <0.001 <0.001 <0.001 <0.001 <0.001 <0.001 <0.001 <0.001 <0.001 <0.001 <0.001 <0.001 <0.001 <0.001 <0.001 <0.001 <0.001 <0.001 <0.001 <0.001 <0.001 <0.001 <0.001 <0.001 <0.001 <0.001 <0.001 <0.001 <0.001 <0.001 <0.001 <0.001 <0.001 <0.0	Heavy users Moderate users Low users Age Current smokers Alcohol level High Moderate Low Income High Moderate Low Education High Moderate Low BMI High	Beta (SE) - 0.87 (0.17) - 0.09 (0.13) 0.32 (0.09) Ref. 0.04 (0.01) - 0.25 (0.08) 0.89 (0.06) - 0.16 (0.05) Ref. 0.001 (0.05) 0.06 (0.04) Ref 0.25 (0.05) 0.16 (0.05) Ref. 3.29 (0.06)	<0.001 <0.001 0.463 <0.001 0.002 <0.001 <0.001 <0.001 0.397 0.934 0.181 <0.001 <0.001 <0.001 <0.001 <0.001 <0.001 <0.001 <0.001	Heavy users Moderate users Low users Age Current smokers Alcohol level High Moderate Low Income High Moderate Low Education High Moderate Low Education High Moderate Low Education High	Beta (SE) - 0.97 (0.26) - 0.29 (0.19) 0.06 (0.14) Ref. 0.60 (0.01) - 0.78 (0.09) - 0.78 (0.09) - 0.001 (0.07) Ref. - 0.31 (0.08) 0.05 (0.07) Ref. - 0.85 (0.07) 0.16 (0.15) Ref. - 0.64 (0.09)	<0.001 <0.001 0.139 0.686 <0.001 <0.001 <0.001 <0.001 <0.001 0.447 <0.001 0.024 <0.001 <0.001 <0.001 <0.001

**Table 2.** Multiple gender linear regression models for the relationship between cannabis use and blood pressure (SBP, DBP and PP). *SBP* systolic blood pressure, *DBP* diastolic blood pressure, *PP* pulse pressure, *BMI* body mass index.

Men	SBP					DBP	•				РР				
Parameters	Age adjusted Estimated difference		Covariate adjusted Estimated difference		Interaction**	Age adjusted Estimated difference		Covariate adjusted Estimated difference		Interaction**	Age adjusted Estimated difference		Covariate adjusted Estimated difference		Interaction**
Current smokers	- 2.76 (0.64)	< 0.001	- 2.25 (0.63)	< 0.001	0.843	- 1.45 (0.35)	< 0.001	- 1.00 (0.40)	0.003	0.513	- 1.30 (0.43)	0.003	- 1.24 (0.44)	0.005	0.563
No current smokers	- 0.95 (0.31)	0.002	- 0.95 (0.31)	0.002		- 0.52 (0.17)	0.002	- 0.46 (0.16)	0.004		- 0.43 (0.22)	0.048	- 0.49 (0.22)	0.026	
Alcohol															
High	- 1.67 (0.48)	< 0.001	- 1.56 (0.48)	< 0.001		- 0.97 (0.24)	< 0.001	- 0.78 (0.24)	0.001		- 0.69 (0.33)	0.039	- 0.78 (0.34)	0.020	
Moderate	- 1.10 (0.37)	0.003	- 0.77 (0.37)	0.034	0.263	- 0.57 (0.19)	0.004	- 0.31 (0.19)	0.099	0.003	- 0.53 (0.26)	0.038	- 0.45 (0.25)	0.079	0.813
Low	- 1.61 (0.92)	0.081	- 1.18 (0.91)	0.193		- 1.19 (0.51)	0.019	- 0.73 (0.48)	0.134		- 0.42 (0.66)	0.519	- 0.46 (0.66)	0.490	
Income															
High	- 1.05 (0.40)	0.008	- 0.86 (0.40)	0.029		- 0.56 (0.22)	0.011	- 0.42 (0.21)	0.047		- 0.50 (0.27)	0.058	- 0.43 (0.27)	0.019	
Moderate	- 1.34 (0.43)	0.002	- 1.03 (0.42)	0.014	0.346	- 0.77 (0.22)	< 0.001	- 0.50 (0.21)	0.020	0.998	- 0.56 (0.30)	0.061	- 0.53 (0.30)	0.077	0.022
Low	- 1.93 (0.89)	0.031	- 1.73 (0.90)	0.053		- 1.00 (0.46)	0.030	- 0.81 (0.45)	0.071		- 0.93 (0.63)	0.141	- 0.91 (0.64)	0.154	
Education															0.897
High	- 1.22 (0.36)	< 0.001	- 1.15 (0.35)	0.001		- 0.55 (0.19)	0.005	- 0.44 (0.19)	0.019		- 0.67 (0.25)	0.006	- 0.72 (0.24)	0.004	
Moderate	- 1.09 (0.51)	0.032	- 0.81 (0.51)	0.107	0.720	- 0.83 (0.27)	0.002	- 0.57 (0.26)	0.030	0.565	- 0.26 (0.36)	0.470	- 0.24 (0.36)	0.053	
Low	- 1.81 (0.81)	0.033	- 1.55 (0.85)	0.068		- 1.05 (0.44)	0.017	- 0.66 (0.43)	0.128		- 0.76 (0.61)	0.212	- 0.89 (0.61)	0.148	
Diabetes	- 1.59 (1.58)	0.316	- 1.54 (1.61)	0.334	0.986	- 0.40 (0.83)	0.631	- 0.46(0.81)	0.576	0.357	- 1.19 (1.20)	0.319	- 1.09 (1.21)	0.369	0.662
No diabetes	- 1.25 (0.28)	< 0.001	- 1.06 (0.24)	0.472		- 0.79 (0.15)	< 0.001	- 0.49 (0.15)	< 0.001		- 0.55 (0.19)	0.005	- 0.47 (0.19)	0.004	
Dyslipidemia	- 1.13 (0.37)	0.002	- 0.88 (0.37)	0.018	0.019	- 0.72 (0.19)	< 0.001	- 0.42 (0.19)	0.029	0.004	- 0.42 (0.26)	0.113	- 0.45 (0.26)	0.085	0.298
No dyslipi- demia	- 1.46 (0.41)	< 0.001	- 1.37 (0.41)	< 0.001		- 0.71 (0.22)	0.001	- 0.62 (0.23)	0.004		- 0.77 (0.28)	0.007	- 0.74 (0.29)	0.010	
BMI															
High	- 0.15 (0.48)	0.763	- 0.18 (0.76)	0.817		- 0.14 (0.40)	0.735	- 0.07 (0.40)	0.861		- 0.03 (0.54)	0.954	- 0.11 (0.45)	0.844	
Moderate	- 0.78 (0.25)	0.002	- 1.17 (0.39)	0.003	0.553	- 0.61 (0.21)	0.003	- 0.61 (0.21)	0.003	0.159	- 0.52 (0.28)	0.067	- 0.55 (0.28)	0.049	0.913
Low	- 0.57 (0.27)	0.037	- 1.37 (0.44)	0.002		- 0.36 (0.22)	0.108	- 0.52 (0.23)	0.021		- 0.64 (0.30)	0.035	- 0.84 (0.31)	0.006	

**Table 3.** Associations of heavy cannabis users\* and blood pressure levels among men, using linear regression models. *SBP* systolic blood pressure, *DBP* diastolic blood pressure, *PP* pulse pressure, *BMI* body mass index. \*Referent group is never user of cannabis. \*\*Interaction were performed among covariate adjusted models. Covariates adjusted estimated differences were adjusted for age, education, income level, tobacco habits, alcohol consumption, BMI categories, dyslipidemia, and diabetes, except for the stratified variables.

#### Discussion

The main finding of our study was that heavy cannabis use was associated with lower BP (i.e. SBP, DBP, PP) levels in both genders but in a higher manner in women (p for interaction < 0.001 in overall study population). It seems that a lifetime cannabis use was mainly associated with decrease in BP, as observed with smoking pack year<sup>42</sup>.

**Cannabis joint-years.** As observed in our study the potential impact of time effect of cannabis use (as number of times participants took cannabis), future studies could investigated the role of cannabis with BP through a cannabis joint-years. Pack-years, for tobacco, investigates the combination of information about smoking duration and intensity<sup>43</sup>. A cumulative joint-years could be estimated by the equivalent of daily cannabis use for one year. At this effect, recent studies showed that the cumulative consumption of cannabis was not associate with decline in health compared to tobacco smoking<sup>22</sup>. Nevertheless, the cannabinoid system remains complex and it remains unclear if it can associated with worsening or improvement of metabolic health<sup>44</sup>.

**Cannabis use and BP.** Recent studies have suggested a strongly association between cannabis use and SBP than cannabis use and DBP<sup>45,46</sup>. Nevertheless, the relationship between cannabis and BP remains unclear.

WOMEN	SBP		•		-	DBP	-		-	•	РР					
Parameters	Age adjustedCovariate adjustedEstimated differenceEstimated difference				Interaction*	Age adjus Estimated	ted I difference	Covariate Estimated		Interaction*	Age adjust Estimated		Covariate adjusted Estimated difference		Interaction*	
Current smokers	- 2.95 (0.78)	< 0.001	- 2.71 (0.76)	< 0.001	0.017	- 1.76 (0.41)	< 0.001	- 1.49 (0.39)	< 0.001	0.031	- 1.21 (0.53)	0.025	- 1.21 (0.54)	0.025	0.059	
No current smokers	- 1.88 (0.41)	< 0.001	- 1.78 (0.41)	< 0.001		- 0.83 (0.21)	< 0.001	- 0.75 (0.19)	< 0.001		- 1.06 (0.29)	< 0.001	- 1.03 (0.29)	< 0.001		
Alcohol														< 0.001		
High	- 1.77 (0.72)	0.014	- 1.38 (0.71)	0.043		0.76 (0.36)	0.035	- 0.61 (0.35)	0.083		- 1.01 (0.51)	0.049	- 0.77 (0.51)	0.132		
Moderate	- 2.16 (0.46)	< 0.001	- 2.00 (0.46)	< 0.001	0.039	- 1.06 (0.23)	< 0.001	- 0.98 (0.22)	< 0.001	0.008	- 1.09 (0.33)	< 0.001	- 1.01 (0.32)	0.002	0.407	
Low	- 2.87 (1.02)	0.005	- 2.15 (0.99)	0.031		- 1.25 (0.52)	0.017	- 0.88 (0.49)	0.072		- 1.63 (0.72)	0.025	- 1.26 (0.72)	0.081		
Income							< 0.001							< 0.001		
High	- 0.83 (0.11)	< 0.001	- 2.61 (0.57)	< 0.001		- 1.30 (0.30)	< 0.001	- 1.25 (0.29)	< 0.001		- 1.47 (0.39)	< 0.001	- 1.36 (0.40)	< 0.001	0.377	
Moderate	0.23 (0.09)	0.019	- 1.52 (0.52)	0.004	0.489	- 0.93 (0.26)	< 0.001	- 0.80 (0.25)	0.002	0.041	- 0.98 (0.38)	0.011	- 0.72 (0.38)	0.060		
Low	Ref.		- 0.98 (0.94)	0.298		- 0.75 (0.47)	0.109	- 0.34 (0.45)	0.446		- 0.97 (0.69)	0.166	- 0.63 (0.70)	0.363		
Education							< 0.001							< 0.001		
High	- 1.93 (0.43)	< 0.001	- 1.86 (0.43)	< 0.001		- 0.80 (0.22)	< 0.001	- 0.77 (0.22)	< 0.001		- 1.13 (0.30)	< 0.001	- 1.09 (0.31)	< 0.001		
Moderate	- 2.23 (0.71)	0.002	- 1.86 (0.70)	0.008	0.997	- 1.12 (0.35)	0.002	- 0.94 (0.34)	0.005	0.308	- 1.11 (0.51)	0.028	- 0.91 (0.51)	0.074	0.742	
Low	- 2.94 (1.48)	0.047	- 2.06 (1.46)	0.159		- 2.13 (0.72)	0.003	- 1.67 (0.69)	0.016		- 0.81 (1.09)	0.456	- 0.39 (1.09)	0.719		
Diabetes	- 0.23 (2.47)	0.924	- 0.29 (2.41)	0.902	0.639	- 1.18 (1.24)	0.342	- 1.34 (1.17)	0.250	0.295	0.95 (1.89)	0.604	1.04 (1.83)	0.567	0.711	
No diabetes	- 2.18 (0.36)	< 0.001	- 1.89 (0.36)	< 0.001		- 0.99 (0.18)	< 0.001	- 0.86 (0.18)	< 0.001		- 1.19 (0.26)	< 0.001	- 1.03 (0.26)	< 0.001		
Dyslipi- demia	- 2.47 (0.63)	< 0.001	- 1.86 (0.63)	0.003	0.411	- 1.07 (0.31)	< 0.001	- 0.77 (0.30)	0.011	0.648	- 1.06 (0.30)	< 0.001	- 0.92 (0.30)	0.003	0.029	
No dyslipi- demia	- 2.12 (0.43)	< 0.001	- 1.87 (0.43)	< 0.001		- 1.06 (0.22)	< 0.001	- 0.95 (0.22)	< 0.001		- 1.40 (0.46)	0.003	- 1.09 (0.46)	0.018		
BMI																
High	- 2.71 (1.10)	0.014	- 2.65 (1.10)	0.016		- 1.43 (0.54)	0.008	- 1.41 (0.54)	0.009		- 1.28 (0.81)	0.116	- 1.23 (0.81)	0.129		
Moderate	- 1.47 (0.62)	0.019	- 1.21 (0.68)	0.055	0.209	- 0.84 (0.31)	0.006	- 0.79 (0.31)	0.009	0.490	- 0.62 (0.45)	0.168	- 0.41 (0.45)	0.373	0.152	
Low	- 2.12 (0.35)	< 0.001	- 2.07 (0.47)	< 0.001		- 0.78 (0.23)	< 0.001	- 0.82 (0.23)	< 0.001		- 1.35 (0.33)	< 0.001	- 1.25 (0.33)	< 0.001		

**Table 4.** Associations of heavy cannabis users (Referent group is never user of cannabis) and blood pressure levels among women, using linear regression models. *SBP* systolic blood pressure, *DBP* diastolic blood pressure, *PP* pulse pressure, *BMI* body mass index. \*Interaction were performed among covariate adjusted models. Covariates adjusted estimated differences were adjusted for age, education, income level, tobacco habits, alcohol consumption, BMI categories, dyslipidemia, and diabetes, except for the stratified variables.

Prospective studies have found that the increase in SBP observed for cannabis use could be mainly cofounded by a higher alcohol consumption in cannabis users<sup>47</sup>. In our study, we have shown an interaction between cannabis use and alcohol consumption among women, which could partly explain the higher decrease in SBP and DBP in women compared to men. In contrast, men presented an interaction between alcohol and cannabis for PP. PP is a marker of CV risk factors and arterial stiffness<sup>48</sup>. This relationship allows us to the possibility of cannabis use against arterial stiffness. Other recent studies have shown a better cardio-metabolic profile of cannabis users compared to non-users<sup>44,49,50</sup>, this could be added by the interaction observed in our study between dyslipidemia and cannabis use for SBP and DBP among men and for PP among women.

**Physiological relationship between BP and cannabis.** Cannabinoids (CBs) are compounds of the Cannabis sativa plant. There are over 80 types of phytocannabinoids. The THC (Delta-9-tetrahydrocannabinol) is responsible for the psychoactive properties of cannabis<sup>51</sup> while the other main phytocannainoid is the cannabidiol (CBD) which does not have psychoactive properties but interesting properties in several diseases<sup>52</sup>. CBD presented vasorelaxation actions in arteries<sup>53</sup>. Recent studies showed that CBD could reduce blood pressure<sup>17</sup>. This effect may be secondary to the anxiolytic properties of CBD. CBD was also responsible for endothelium-dependent vasorelaxation in mesenteric arteries. CBD could have a sympathoinhibition action leading to decrease BP<sup>17</sup>. Endocannabinoid system can activate CB1 receptor which increases cardiac contractile performance and reduces peripheral vascular resistance leading to lowered BP<sup>21</sup>. However, studies conducted

	SBP				DBP				РР					
	Age-adjusted	P value	All- covariates- adjusted*	P value	Age-adjusted	P value	All- covariates- adjusted*	P value	Age-adjusted	P value	All- covariates- adjusted*	P value		
Men														
Cannabis														
Current users	- 0.71 (0.25)	0.005	- 0.63 (0.25)	0.012	- 0.37 (0.13)	0.006	- 0.25 (0.13)	0.044	- 0.34 (0.18)	0.045	- 0.38 (0.18)	< 0.001		
Past users	- 0.13 (0.16)	0.406	- 0.08 (0.16)	0.592	- 0.01 (0.09)	0.886	- 0.01 (0.08)	0.942	- 0.15 (0.11)	0.193	- 0.08 (0.06)	0.035		
Never users	Ref.		Ref.		Ref.		Ref.				Ref.			
Women														
Cannabis														
Current users	- 1.35 (0.31)	< 0.001	- 1.17 (0.31)	< 0.001	- 0.59 (0.16)	< 0.001	- 0.54 (0.15)	< 0.001	- 0.76 (0.22)	< 0.001	- 0.63 (0.22)	< 0.001		
Past users	- 0.48 (0.19)	0.010	- 0.29 (0.18)	0.120	- 0.04 (0.09)	0.641	- 0.05 (0.09)	0.609	- 0.44 (0.13)	< 0.001	- 0.33 (0.13)	0.012		
Never users	Ref.		Ref.		Ref.		Ref.		Ref.		Ref.			

Table 5. Gender linear regression models for the relationship between current or past cannabis use and blood pressure (SBP, DBP and PP). SBP systolic blood pressure, DBP diastolic blood pressure, PP pulse pressure, BMI body mass index. \*model adjusted for age, education, income level, alcohol consumption, tobacco habits, BMI categories, diabetes and dyslipidemia.

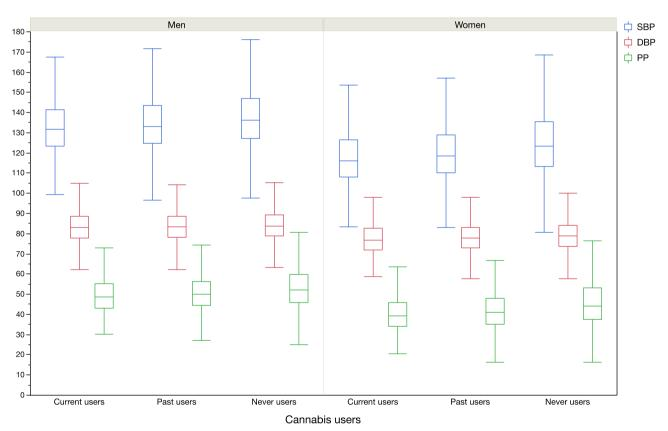


Figure 3. Blood pressure parameters (SBP, DBP and PP) according to gender and cannabis use groups (p<0.001 in all subgroups).

in blood vessel vasomotion remain inconsistent. Even if THC may be associated with vasorelaxation, THC could enhance methoxamine-induced vasoconstriction<sup>25</sup>. These results may suggest that THC present different effects on vessels depending on central or peripheral properties of arteries. Nevertheless, the abrupt cessation of cannabis use was associated with increase in BP54.

Alcohol consumption and cannabis use with BP levels. Prospective studies showed a possible cofounding action of alcohol consumption on the association between cannabis use and systolic BP47. In our study, high levels of alcohol consumption and current tobacco smoking showed associations with BP in both genders. However, interactions between heavy cannabis use with alcohol consumption and tobacco were observed only in women but not in men (except for DBP in men). This showed that the effect of heavy cannabis use on BP was higher among current women smokers than among no current women smokers. However, the effect of heavy cannabis use on BP was higher among low women alcohol users than among high women alcohol users. Alcohol consumption was considered as a main confounding factor of cannabis use impact<sup>55</sup>. The use of both cannabis and alcohol was the most frequent combination observed worldwide among cannabis users<sup>47</sup>. However, pharmacokinetic interactions have not been yet explained in depth. Nevertheless, cannabis in association with alcohol is a common administration route. A recent study has shown that high alcohol consumption was associated with increased blood THC concentration<sup>55</sup>. Other studies provided limited pharmacokinetics information for cannabis and alcohol due to their controlled-administration experiments<sup>56</sup>. Nevertheless, the mode of administration could be important in the impact of BP levels. Alcohol before smoking cannabis should not affect THC blood levels<sup>57</sup>. However, blood THC level was lower over 4 h after smoking with alcohol than placebo<sup>57</sup> but this effect did not consider the individual cannabis use history of participants.

**Gender difference for cannabis use and BP.** Gender difference effects of cannabis use have been observed in our study for BP levels with lower BP effect of heavy cannabis consumption in women compared to men. When considering all the study population, an interaction was observed between gender and cannabis use (p for interaction <0.001, after adjustment for all covariates). Previous studies presented gender differences in frequency of cannabis use and cardiovascular response<sup>10</sup>. Some evidence from animal models may suggest that gonadal hormones are implicated in the cannabinoid modulation of metabolism balance and can influence cannabinoid receptor density in a gender-dependent manner<sup>58</sup>. Sensitivity of cannabinoid receptors were differently modulated by estrogen and testosterone probably explaining the gender differences observed. However, for the similar time duration of consumption, a previous study have shown that women smoked fewer cigarettes of cannabis compared to men and received low concentrations levels of THC in blood due to different titrate of amount cannabis smoked in response to different cannabis potencies<sup>59</sup>. However, higher effect has been observed among women in our study, the endocannabinoid system could mainly affect this relation even if women may have lower titrate in cannabis smoked use.

#### Strengths and limitations

The major strength of the study is the large sample size of the UK Biobank cohort. The cross-sectional design can limit the causality relationship, thus reverse causation can't be ruled out. The UK Biobank study presented a low 5.5% rate of response leading to the involvement of possible participants bias. However, given the large sample size and high internal validity, these limitations may unlikely affect the observed associations<sup>60,61</sup>. Moreover, the study investigation was focused on middle-aged UK participants, so our results could not be generalized to other age and ethnic populations. Nevertheless, the UK Biobank used standardized protocols to collect data, such as BP measurements. This standardization ensures replication of data collection for all participants regardless of when, where and by whom they are performed and adds external validity to our findings. Nevertheless, our study shows many limitations: socio-economic data, medical history and comorbidities were collected by self-reported questionnaires or by physician assertion during medical examination in health centers. Data of the UK Biobank were collected from 2006 to 2010. This could bias the generalization of the results to actual existing cannabis use patterns and risks. Cannabis use was self-reported by questionnaire and not by urine or blood testing. Nevertheless, the validity of self-reported cannabis use presented an overall congruence estimated at 89.8% compared to drug tests of urine specimens<sup>62</sup>. In our study, no data on the frequency of cannabis use around the 30 days prior to the interview was established and hence it is difficult to distinguish whether the interrelationship of cannabis use and BP is of a short term or of a chronic nature. Moreover, no data indicated current, recent or past use and should limit the results observed. No clear data were covered for THC estimation or CBD considerations. Moreover, no data were presented for smoking method, as vaping vs oral. These lack of information should be a major limitation in this study and should be investigated in further studies.

#### Conclusion

We found a negative association between BP and cannabis use in both genders but with a higher manner in women. As observed for tobacco, it would be interested to develop a pack year cannabis smoking to clearly investigated the relationship between cannabis time effect consumption (as cannabis joint-years) and BP. Nevertheless, the small association in BP differences between heavy cannabis users and never users or between current cannabis users and never users remain too small to adopt cannabis-blood pressure policy in clinical practice. Longitudinal studies are needed in general populations and then, in hypertensive patients to highlight the potential lowered BP effect of cannabis in a medical use.

#### Data availability

The data that support the findings of this study are available on request from the corresponding author. The data are not publicly available due to privacy or ethical restrictions.

Received: 11 July 2022; Accepted: 19 October 2022 Published online: 05 February 2023

#### References

1. Waterreus, A. *et al.* Metabolic syndrome in people with a psychotic illness: Is cannabis protective?. *Psychol. Med.* **46**, 1651–1662 (2016).

- Vidot, D. C. et al. Metabolic syndrome among Marijuana users in the United States: An analysis of national health and nutrition examination survey data. Am. J. Med. 129, 173–179 (2016).
- 3. Schoeler, T. *et al.* Effects of continuation, frequency, and type of cannabis use on relapse in the first 2 years after onset of psychosis: an observational study. *Lancet Psychiatry* **3**, 947–953 (2016).
- Thomas, G., Kloner, R. A. & Rezkalla, S. Adverse cardiovascular, cerebrovascular, and peripheral vascular effects of marijuana inhalation: What cardiologists need to know. Am. J. Cardiol. 113, 187–190 (2014).
- 5. Mittleman, M. A., Lewis, R. A., Maclure, M., Sherwood, J. B. & Muller, J. E. Triggering myocardial infarction by marijuana. *Circulation* **103**, 2805–2809 (2001).
- 6. Wolff, V. et al. Cannabis-related stroke: Myth or reality?. Stroke 44, 558-563 (2013).
- 7. Jouanjus, E., Raymond, V., Lapeyre-Mestre, M. & Wolff, V. What is the current knowledge about the cardiovascular risk for users of cannabis-based products? A systematic review. *Curr. Atheroscler. Rep.* **19**, 26 (2017).
- 8. Jouanjus, E., Lapeyre-Mestre, M., Micallef, J., French Association of the Regional Abuse and Dependence Monitoring Centres (CEIP-A) Working Group on Cannabis Complications. Cannabis use: Signal of increasing risk of serious cardiovascular disorders. *J. Am. Heart Assoc.* **3**, e000638 (2014).
- 9. Reis, J. P. et al. Cumulative lifetime marijuana use and incident cardiovascular disease in middle age: The coronary artery risk development in young adults (CARDIA) study. Am. J. Public Health 107, 601–606 (2017).
- 10. Waterreus, A., Di Prinzio, P., Martin-Iverson, M. T. & Morgan, V. A. Sex differences in the cardiometabolic health of cannabis users with a psychotic illness. *Drug Alcohol Depend*. **194**, 447–452 (2019).
- 11. Wetherington, C. L. Sex-gender differences in drug abuse: A shift in the burden of proof?. *Exp. Clin. Psychopharmacol.* **15**, 411–417 (2007).
- 12. Park, J.-Y. & Wu, L.-T. Prevalence, reasons, perceived effects, and correlates of medical marijuana use: A review. Drug Alcohol Depend. 177, 1–13 (2017).
- 13. Whiting, P. F. et al. Cannabinoids for medical use: A systematic review and meta-analysis. JAMA 313, 2456-2473 (2015).
- 14. Kjeldsen, S. E. Hypertension and cardiovascular risk: General aspects. *Pharmacol. Res.* 129, 95–99 (2018).
- Alshaarawy, O. & Elbaz, H. A. Cannabis use and blood pressure levels: United States National Health and Nutrition Examination Survey, 2005–2012. J. Hypertens. 34, 1507–1512 (2016).
- Bryson, E. O. & Frost, E. A. M. The perioperative implications of tobacco, marijuana, and other inhaled toxins. Int. Anesthesiol. Clin. 49, 103–118 (2011).
- 17. Jadoon, K. A., Tan, G. D. & O'Sullivan, S. E. A single dose of cannabidiol reduces blood pressure in healthy volunteers in a randomized crossover study. JCI Insight 2, 93760 (2017).
- 18. Rosenkrantz, H. & Braude, M. Acute, subacute and 23-day chronic marihuana inhalation toxicities in the rat. *Toxicol. Appl. Pharmacol.* 28, 428-441 (1974).
- Benowitz, N. L. & Jones, R. T. Cardiovascular effects of prolonged delta-9-tetrahydrocannabinol ingestion. *Clin. Pharmacol. Ther.* 18, 287–297 (1975).
- Pacher, P., Bátkai, S. & Kunos, G. The endocannabinoid system as an emerging target of pharmacotherapy. *Pharmacol. Rev.* 58, 389–462 (2006).
- 21. Bátkai, S. *et al.* Endocannabinoids acting at cannabinoid-1 receptors regulate cardiovascular function in hypertension. *Circulation* **110**, 1996–2002 (2004).
- 22. Meier, M. H. *et al.* Associations between cannabis use and physical health problems in early midlife: A Longitudinal comparison of persistent cannabis vs tobacco users. *JAMA Psychiat.* **73**, 731–740 (2016).
- 23. Sudlow, C. et al. UK biobank: an open access resource for identifying the causes of a wide range of complex diseases of middle and old age. PLoS Med. 12, e1001779 (2015).
- 24. Bycroft, C. et al. The UK Biobank resource with deep phenotyping and genomic data. Nature 562, 203-209 (2018).
- 25. Goyal, H., Awad, H. H. & Ghali, J. K. Role of cannabis in cardiovascular disorders. J. Thorac. Dis. 9, 2079–2092 (2017).
- Lev-Ran, S. et al. The association between cannabis use and depression: A systematic review and meta-analysis of longitudinal studies. Psychol. Med. 44, 797–810 (2014).
- 27. Davis, K. Á. S. *et al.* Indicators of mental disorders in UK Biobank: A comparison of approaches. *Int. J. Methods Psychiatr. Res.* 28, e1796 (2019).
- 28. UK Biobank. Arterial Pulse-Wave Velocity. https://biobank.ndph.ox.ac.uk/ukb/ukb/docs/Pulsewave.pdf.
- 29. UK Biobank. UK Biobank Blood Pressure. https://biobank.ctsu.ox.ac.uk/crystal/docs/Bloodpressure.pdf.
- Coleman, A., Freeman, P., Steel, S. & Shennan, A. Validation of the Omron 705IT (HEM-759-E) oscillometric blood pressure monitoring device according to the British Hypertension Society protocol. *Blood Press. Monit.* 11, 27–32 (2006).
- Stang, A. et al. Algorithms for converting random-zero to automated oscillometric blood pressure values, and vice versa. Am. J. Epidemiol. 164, 85–94 (2006).
- 32. Said, M. A., Eppinga, R. N., Lipsic, E., Verweij, N. & van der Harst, P. Relationship of arterial stiffness index and pulse pressure with cardiovascular disease and mortality. *J. Am. Heart Assoc.* 7, e007621 (2018).
- Badji, A., Cohen-Adad, J. & Girouard, H. Relationship between arterial stiffness index, pulse pressure, and magnetic resonance imaging markers of white matter integrity: A UK Biobank study. Front. Aging Neurosci. 14, 856782 (2022).
- Vallée, A. Association between serum uric acid and arterial stiffness in a large-aged 40–70 years old population. J. Clin. Hypertens. 24, 885–897 (2022).
- Vallée, A. Arterial stiffness nomogram identification by cluster analysis: A new approach of vascular phenotype modeling. J. Clin. Hypertens. Greenwich Conn https://doi.org/10.1111/jch.14571 (2022).
- 36. Williams, B. *et al.* 2018 practice guidelines for the management of arterial hypertension of the European society of hypertension and the European society of cardiology: ESH/ESC task force for the management of arterial hypertension. *J. Hypertens.* **36**, 2284–2309 (2018).
- UK Biobank. Biomarker assay quality procedures: Approaches used to minimise systematic and random errors (and the wider epidemiological implications). https://biobank.ctsu.ox.ac.uk/crystal/crystal/docs/biomarker\_issues.pdf. (2019).
- Chadeau-Hyam, M. et al. Education, biological ageing, all-cause and cause-specific mortality and morbidity: UK biobank cohort study. EClinicalMedicine 29-30, 100658 (2020).
- 39. Tyrrell, J. et al. Height, body mass index, and socioeconomic status: Mendelian randomisation study in UK Biobank. BMJ 352, i582 (2016).
- Vallée, A. et al. Patterns of hypertension management in France in 2015: The ESTEBAN survey. J. Clin. Hypertens. Greenwich Conn https://doi.org/10.1111/jch.13834 (2020).
- Matheson, J. et al. Sex differences in the acute effects of smoked cannabis: Evidence from a human laboratory study of young adults. Psychopharmacology 237, 305–316 (2020).
- 42. Wang, M. et al. The paradox association between smoking and blood pressure among half million Chinese people. Int. J. Environ. Res. Public. Health 17, E2824 (2020).
- 43. Thomas, D. C. Invited commentary: Is it time to retire the 'pack-years' variable? Maybe not!. Am. J. Epidemiol. 179, 299-302 (2014).
- Penner, E. A., Buettner, H. & Mittleman, M. A. The impact of marijuana use on glucose, insulin, and insulin resistance among US adults. Am. J. Med. 126, 583–589 (2013).

- Strandberg, T. E. & Pitkala, K. What is the most important component of blood pressure: systolic, diastolic or pulse pressure?. Curr. Opin. Nephrol. Hypertens. 12, 293–297 (2003).
- 46. Williams, B., Lindholm, L. H. & Sever, P. Systolic pressure is all that matters. Lancet Lond. Engl. 371, 2219–2221 (2008).
- Rodondi, N. *et al.* Marijuana use, diet, body mass index, and cardiovascular risk factors (from the CARDIA study). *Am. J. Cardiol.* 98, 478–484 (2006).
- 48. Niiranen, T. J., Kalesan, B., Mitchell, G. F. & Vasan, R. S. Relative contributions of pulse pressure and arterial stiffness to cardiovascular disease. *Hypertension* 73, 712–717 (2019).
- Alshaarawy, O. & Anthony, J. C. Cannabis smoking and diabetes mellitus: Results from meta-analysis with eight independent replication samples. *Epidemiol. Camb. Mass* 26, 597–600 (2015).
- 50. Le Strat, Y. & Le Foll, B. Obesity and cannabis use: Results from 2 representative national surveys. Am. J. Epidemiol. 174, 929–933 (2011).
- 51. Costa, B. On the pharmacological properties of Delta9-tetrahydrocannabinol (THC). Chem. Biodivers. 4, 1664-1677 (2007).
- Vallée, A., Lecarpentier, Y., Guillevin, R. & Vallée, J.-N. Effects of cannabidiol interactions with Wnt/β-catenin pathway and PPARγ on oxidative stress and neuroinflammation in Alzheimer's disease. Acta Biochim. Biophys. Sin. 49, 853–866 (2017).
- Stanley, C. P., Hind, W. H., Tufarelli, C. & O'Sullivan, S. E. Cannabidiol causes endothelium-dependent vasorelaxation of human mesenteric arteries via CB1 activation. *Cardiovasc. Res.* 107, 568–578 (2015).
- 54. Vandrey, R., Umbricht, A. & Strain, E. C. Increased blood pressure after abrupt cessation of daily cannabis use. J. Addict. Med. 5, 16–20 (2011).
- Hartman, R. L. et al. Controlled cannabis vaporizer administration: Blood and plasma cannabinoids with and without alcohol. Clin. Chem. 61, 850–869 (2015).
- 56. Legrand, S.-A. et al. Alcohol and drugs in seriously injured drivers in six European countries. Drug Test. Anal. 5, 156–165 (2013).
- 57. Toennes, S. W. *et al.* Influence of ethanol on cannabinoid pharmacokinetic parameters in chronic users. *Anal. Bioanal. Chem.* **400**, 145–152 (2011).
- 58. Cooper, Z. D. & Craft, R. M. Sex-dependent effects of cannabis and cannabinoids: A translational perspective. *Neuropsychopharmacol. Off. Publ. Am. Coll. Neuropsychopharmacol.* **43**, 34–51 (2018).
- Fogel, J. S., Kelly, T. H., Westgate, P. M. & Lile, J. A. Sex differences in the subjective effects of oral Δ9-THC in cannabis users. Pharmacol. Biochem. Behav. 152, 44–51 (2017).
- Richiardi, L., Pizzi, C. & Pearce, N. Commentary: Representativeness is usually not necessary and often should be avoided. *Int. J. Epidemiol.* 42, 1018–1022 (2013).
- 61. Rothman, K. J., Gallacher, J. E. J. & Hatch, E. E. Why representativeness should be avoided. Int. J. Epidemiol. 42, 1012–1014 (2013).
- Harrison, L. The validity of self-reported drug use in survey research: An overview and critique of research methods. NIDA Res. Monogr. 167, 17–36 (1997).

#### **Author contributions**

Conceptualization, A.V.; methodology, A.V.; formal analysis, A.V.; writing—original draft preparation, A.V.; The author has read and agreed to the published version of the manuscript.

#### Competing interests

The author declares no competing interests.

#### Additional information

**Supplementary Information** The online version contains supplementary material available at https://doi.org/ 10.1038/s41598-022-22841-6.

Correspondence and requests for materials should be addressed to A.V.

Reprints and permissions information is available at www.nature.com/reprints.

**Publisher's note** Springer Nature remains neutral with regard to jurisdictional claims in published maps and institutional affiliations.

**Open Access** This article is licensed under a Creative Commons Attribution 4.0 International License, which permits use, sharing, adaptation, distribution and reproduction in any medium or format, as long as you give appropriate credit to the original author(s) and the source, provide a link to the Creative Commons licence, and indicate if changes were made. The images or other third party material in this article are included in the article's Creative Commons licence, unless indicated otherwise in a credit line to the material. If material is not included in the article's Creative Commons licence and your intended use is not permitted by statutory regulation or exceeds the permitted use, you will need to obtain permission directly from the copyright holder. To view a copy of this licence, visit http://creativecommons.org/licenses/by/4.0/.

© The Author(s) 2023